

HOME

EXTRAORDINARY JOURNEYS BEGIN FROM HOME

S I C I L Y



INTRODUCTION







It is a joy to be writing this introduction to the Bentley Home 2021 Collection catalogue. Through these extraordinary images I feel as though I am there in Sicily, surrounded by the dramatic, rugged coastal landscapes, yet cocooned within the comfort of the most luxurious furniture pieces.

Sicily is a unique island and the ideal location for this presentation. It is beautiful, with a rich and unique cultural heritage, especially with regard to art, music, literature, architecture and cuisine. Clearly synonymous with the culture, heritage and iconic status of Bentley.

This collection is a true reflection of the close collaborative relationship between the design departments of Bentley Home and Bentley Motors. A relationship that builds on a century of unrivalled quality and craftsmanship from Bentley Motors while adding the unmistakable quality and style of Italian furniture design. The result is a product that is unique, sophisticated, luxurious, warm and modern.

For me, the beauty of this collaborative relationship is in the elegant and subtle translation of the brand DNA from automotive design to furniture design. The furniture pieces have the codes, the spirit and the soul of Bentley, but they are








far from being literal pastiches. Similarly, the photography and outdoor locations used here are a poetic metaphor for a road trip. The car is there – but only in your imagination.

The relationship between the design departments is also reciprocal. The furniture pieces benefit from the technical know-how and precision inherent in automotive design, where millimetres are crucial and everything is engineered and detailed to the highest level. And as the designing, manufacturing and releasing of furniture is far quicker and nimbler than it is for cars, things can be tried out in the furniture pieces that could prove to be beneficial later for the development of the cars.

It's exciting to think that there may be clues and tips in this furniture collection that may develop and resurface in the design of a future classic Bentley car.

This design language is of course always progressing and always evolving, and Home may reflect where Motors is going. It's certainly going in an exciting direction – exemplified perfectly in new visual communication and the creative concept of this catalogue.

The breath-taking photography illustrates the power of what nature can create and the power of what humans can achieve.











The visceral beauty of the sea and all the elements, contrasts perfectly with the serenity and the sophistication of the pieces. The furniture makes you feel as though you could sleep peacefully despite being surrounded by this raw, powerful, tumultuous landscape. It is the ultimate contrast, and great design is all about contrast. A storm rages but you are safe. Protected by this generous luxury. The ultimate luxury of space and comfort.

The mirrors used in the photographs are also such a clever touch. They add a modern, conceptual art vibe but are also practical in giving us a 360-degree view. The photographs

reveal all. You can see all the details and all the curves. And with curves like these – you don't want any to be hidden. You see many different angles and many different perspectives. Nothing is hidden. And it's an intervention. An intervention into nature. Our impact on nature – revealed in the most beautiful way. Design and nature in perfect harmony.

This harmony with the environment is crucial to Bentley. We are all now, more than ever, conscious of our impact on the planet and we must all do what we can to limit that impact. But we must still create beautiful things – it's what makes us unique as human beings. As the historian Simon

Schama said recently: 'We are the art-making animal'. If we stop this, it is a denial of our instincts and of what makes us civilised. We must be more intelligent, mindful and considerate in the way we make things in order to ensure that they are sustainable, but we must continue to make beautiful things. Fewer but better things.

It is reassuring to know that all the high-quality materials used – the fine leather, wood, metals and innovative new materials and finishes for which Bentley is renowned – are ethically sourced and stringently tested to ensure they meet the brand's quality and sustainability standards. And these pieces are designed to

last. For me, this is the very definition of sustainability.
As the photographs suggest – these pieces are a friend of nature.

Bravo to all at Bentley for this brave new direction. This change of gear is daring and modern. Is it possibly a gamble? I don't think so. Too often, Luxury brands can tend to be too conservative, and they stand still. But a brand like Bentley cannot stand still. It must move, it must lead. We need brave new directions for our brave new world, and fortune favours the brave.

Tony Chambers

CEFALÙ

014 Newent Armchair

022 Styal Desk

032 Ramsey Loveseat

PUNTA BIANCA

046 Aldford Table

054 Ridley Chair

058 Havergate Night Collection

066 Ramsey Bed

FAVIGNANA

080 Ramsey Sofa

086 Swan Sofa

094 Ramsey Armchair

CUSTONACI

106 Newent Bed

116 Newent Sofa

126 Eastwood Bookshelf

133 TECHNICAL

141 BACKSTAGE

FROM MESSINA TO CEFALÙ




ART, HISTORY AND ARCHITECTURE ENTWINE IN CEFALÙ,
A UNESCO WORLD HERITAGE SITE NEAR PALERMO WHERE
ARAB-NORMAN LEFT THEIR MARK. FROM THE MEDIEVAL TOWN
YOU CAN SEE THE OLD PORT, THROUGH A MAZE OF STREETS
THAT LEAD DOWN TO THE SEA.






NEWENT ARMCHAIR






NEWENT ARMCHAIR















STYAL DESK








STYAL DESK
















RAMSEY LOVESEAT







RAMSEY LOVESEAT













FROM CEFALÙ TO PUNTA BIANCA




THE MARLSTONE CLIFFS ERODED BY WIND AND WATER,
THE ENCHANTING COVES OF WHITE SAND WASHED
BY THE EMERALD GREEN OF THE SEA: PUNTA BIANCA NATURE
RESERVE IS ONE OF SICILY'S MOST SPELLBINDING BEACHES.
A HEAVENLY LANDSCAPE, JUST A STONE'S THROW FROM
THE VALLEY OF THE TEMPLES.






ALDFORD TABLE






ALDFORD TABLE
















RIDLEY CHAIR

RIDLEY CHAIR















HAVERGATE





HAVERGATE













RAMSEY BED







RAMSEY BED









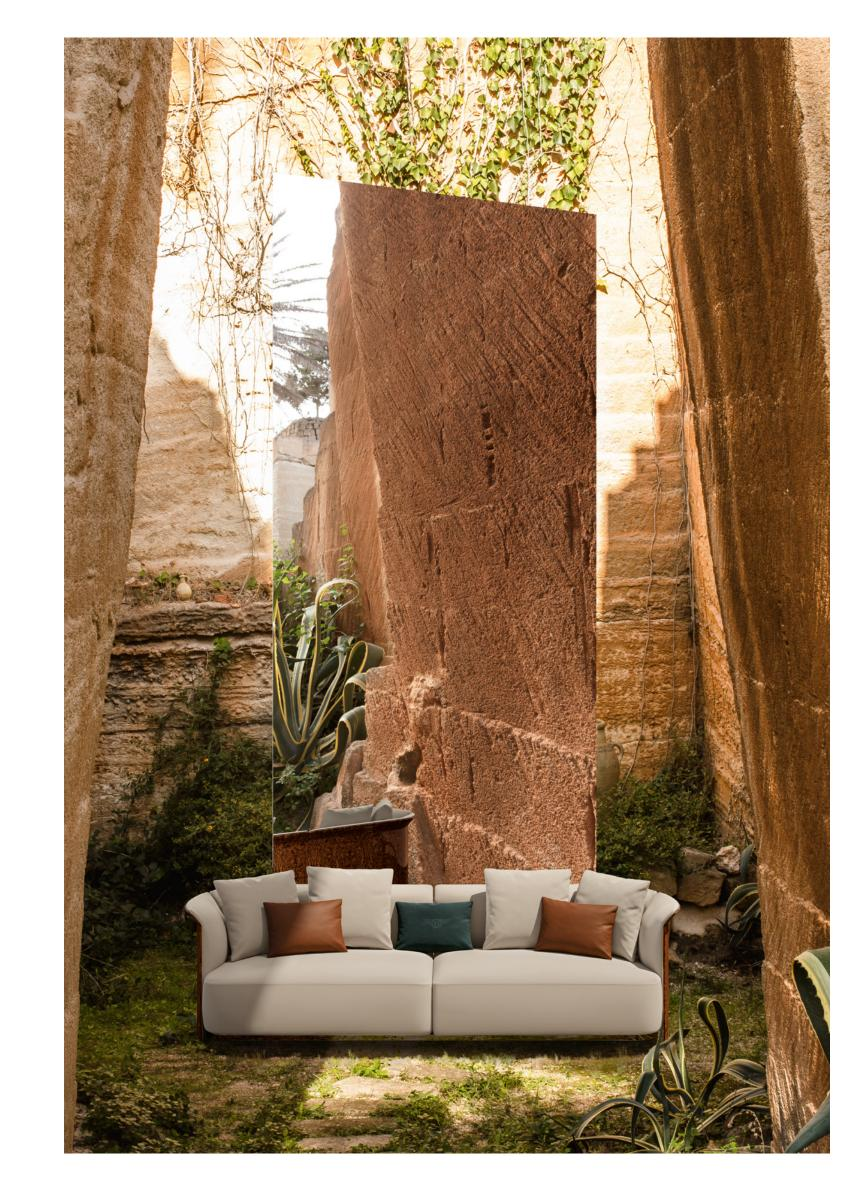


FROM PUNTA BIANCA TO FAVIGNANA



THE TOPONYM FAVIGNANA DERIVES FROM THE LATIN
FAVONIUS, THE NAME USED BY THE ROMANS FOR
THE WARM WEST WIND. AMID LABYRINTHINE TUNNELS,
ANCIENT QUARRIES AND CAVERNS ARE HIDDEN THE WONDERS
OF AN INDOMITABLE, SUN-SCORCHED LAND. A GIANT, SECRET
EDEN, WHERE NATURE AND HISTORY MERGE AMONG HIBISCUS
PLANTS, PALM TREES AND TROPICAL FLOWERS.






RAMSEY SOFA




RAMSEY SOFA













084



SWAN SOFA





SWAN SOFA















RAMSEY ARMCHAIR







RAMSEY ARMCHAIR












FROM FAVIGNANA TO CUSTONACI



NORTH OF TRAPANI, NESTLED BETWEEN THE SEA
AND THE SLOPES OF MONTE COFANO, THE QUARRIES AT
CUSTONACI ARE A DAZZLING SIGHT. BETWEEN THE TOWERING
WHITE WALLS, THE MARBLE EXTRACTED HERE IS AMONG THE
FINEST IN ITALY, AND IS EXPORTED ALL OVER THE WORLD.





NEWENT BED








NEWENT BED











114



NEWENT SOFA







NEWENT SOFA















EASTWOOD BOOKSHELF



EASTWOOD BOOKSHELF











Images and colours of the products printed in this catalogue are purely for information. The products shown in the pictures do not have only one standard cover. Depending on the model, products can be covered both in fabric and/or leather as from the official BENTLEY HOME collection set of samples and price-list in force during the printing of the catalogue. Drawings show the standard version of the product. All the dimensions included in technical descriptions are in cm (inch.), approximate and subject to possible changes (tolerance of +/- 2%).

Due to natural variations of the colorant dyes during the bathing and drying process of the leathers, some slight differences in shade may occur on the final product. Any eventual difference in colour that can be noticed between different panels that are joined together to create the same product, must be considered acceptable. As a result of technical/production updates, the company reserves the right to change the product information shown on this catalogue anytime and without advance notice.

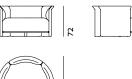
TECHNICAL

3 SEATER SOFA: NWE (D3) VENEERED: NWE (D3E)

4 SEATER SOFA: NWE (D4) VENEERED: NWE (D4E)

L= 306 (120 1/3") D= 103 (40 2/3") H= 87 (34 1/3") HA= 70 (27 2/3") HS= 44 (17 1/4")

L= 260 (102 1/3") L= 260 (102 1/3") D= 103 (40 2/3") H= 87 (34 1/3") HA= 70 (27 2/3") HS= 44 (17 1/4") DESIGN BY: CARLO COLOMBO

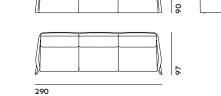


SWAN SOFA

261







1 3 SEATER SOFA: 1SW (D3)

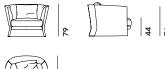
DESIGN BY: CARLO COLOMBO

L= 261 (102 2/3") D= 97 (38 1/3") H= 90 (35 1/3") HA= 65 (25 2/3") HS= 48 (19")

2 4 SEATER SOFA: 1SW (D4)

L= 290 (114 1/3") D= 97 (38 1/3") H= 90 (35 1/3") HS= 48 (19") HA= 65 (25 2/3")

NEWENT ARMCHAIR

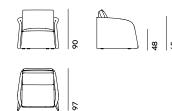


DESIGN BY: CARLO COLOMBO

ARMCHAIR: NWE (POL) VENEERED: NWE (POLE)

L= 105 (41 1/3") D= 103 (40 2/3") H= 79 (31") HA= 71 (28") HS= 44 (17 1/4")

SWAN ARMCHAIR

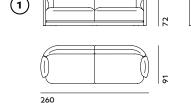


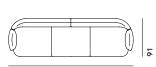
DESIGN BY: CARLO COLOMBO

ARMCHAIR: 1SW (POL) L= 95 (37 1/3")

L= 95 (37 1/3") D= 97 (38 1/3") H= 90 (35 1/3") HA= 65 (25 2/3") HS= 48 (19")

RAMSEY SOFA





(1) 3 SEATER SOFA: FET (D3) VENEERED: FET (D3E) - FET (D3E/SCZ)

D= 91 (35 2/3") H= 72 (28 1/3") HS= 44 (17 1/4")

(2) 4 SEATER SOFA: FET (D4) VENEERED: FET (D4E) - FET (D4E/SCZ)

DESIGN BY: CARLO COLOMBO

L= 300 (118") D= 91 (35 2/3") H= 72 (28 1/3") HS= 44 (17 1/4")



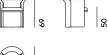






RAMSEY CHAIR

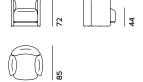




CHAIR: FET (SED)
VENEERED: FET (SEDE) - FET (SEDE/SCZ)

DESIGN BY: CARLO COLOMBO

L= 67 (26 1/3") D= 60 (23 2/3") H= 69 (27") HS= 50 (19 3/4")



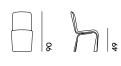
RAMSEY ARMCHAIR

DESIGN BY: CARLO COLOMBO

ARMCHAIR: FET (POL) VENEERED: FET (POLE) - FET (POLE/SCZ)

L= 84 (33") D= 85 (33 1/3") H= 72 (28 1/3") HS= 44 (17 1/4")

RIDLEY CHAIR





DESIGN BY: LUXURY LIVING GROUP

CHAIR: SDB (15P) SYCAMORE - LIQUIDAMBAR -BURR WALNUT: SDB (15E) - SDB (15E/SCZ)

L= 48 (19") D= 63 (24 2/3") H= 90 (35 1/3") HS= 49 (19 1/4")



L-D Ø= 180 (71") H= 76 (30") THK= 6 (2 6/16")

(2) VENEERED: BTV (30EE) - BTV (30EE/SCZ) VENEERED TOP + LEATHER LEGS: BTV (30EP) MARBLE TOP + VENEERED LEGS: BTV (30ME) - BTV (30ME/SCZ) MARBLE TOP + LEATHER LEGS: BTV (30MP)

L-D Ø= 200 (78 2/3") H= 76 (30") THK= 6 (2 6/16")

3 VENEERED: BTV (31EE) - BTV (31EE/SCZ) VENEERED TOP + LEATHER LEGS: BTV (31EP)

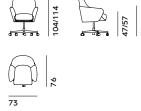
MARBLE TOP + VENEERED LEGS:

BTV (31ME) - BTV (31ME/SCZ) MARBLE TOP + LEATHER LEGS: BTV (31MP)

L= 250 (98 1/3") D= 120 (47 1/3") H= 76 (30") THK= 6 (2 6/16")

(4) VENEERED: BTV (29EE) - BTV (29EE/SCZ) VENEERED TOP + LEATHER LEGS: BTV (29EP) MARBLE TOP + VENEERED LEGS: BTV (29ME) - BTV (29ME/SCZ) MARBLE TOP + LEATHER LEGS: BTV (29MP)

L= 298 (117 1/3") D= 120 (47 1/3") H= 76 (30") THK= 6 (2 6/16")



OFFICE ARMCHAIR: POB (22) VENEERED: POB (22E)

L= 73 (28 2/3") D= 76 (30") H= 104/114 (41"/45") HS= 47/57 (18 2/4" / 22 1/3") HA= 70 (27 2/3")

EASTWOOD BOOKSHELF

(2)

1

1 BOOKSHELF: MDB (20)

L= 100 (39 1/3") D= 50 (19 3/4") H= 211 (83")

2) BOOKSHELF WITH OPTIONAL: MDB (20)

DESIGN BY: CARLO COLOMBO

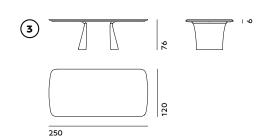
L= 100 (39 1/3") D= 50 (19 3/4") H= 211 (83")

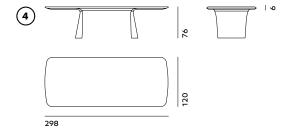
3 BOOKSHELF: MDB (21)

L= 160 (63") D= 50 (19 3/4") H= 211 (83")

(4) BOOKSHELF WITH OPTIONAL: MDB (21)

L= 160 (63") D= 50 (19 3/4") H= 211 (83")







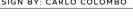
(4)

DESIGN BY: LUXURY LIVING GROUP

VENEERED: BCM (22EE) - BCM (22EE/SCZ) WOODEN FRAME + MARBLE TOP: BCM (22EM) - BCM (22EM/SCZ) WOODEN FRAME + LEATHER TOP: BCM (22EP) - BCM (22EP/SCZ) LEATHER FRAME + LEATHER TOP BMB (22PP) LEATHER FRAME + MARBLE TOP: BMB (22PM)

L= 67 (26 1/3") D= 57 (22 1/3") H= 128 (50 1/3")





VENEERED RIGHT OR LEFT WRITING-DESK: BTV (33E) LEATHER RIGHT OR LEFT WRITING-DESK: BTV (33P)
SPECIAL CUSTOMIZATION - RIGHT OR LEFT WRITING-DESK: BTV (33/SCZ)

VENEERED RIGHT OR LEFT WRITING-DESK + SIDEBOARD WITH LEATHER DRAWERS:

BTV (33EMP)

LEATHER RIGHT OR LEFT WRITING-DESK
+ SIDEBOARD WITH LEATHER DRAWERS:

BTV (33PMP)
SPECIAL CUSTOMIZATION - RIGHT OR

LEFT WRITING-DESK WITH LEATHER SIDEBOARD: BTV (33MP/SCZ)

L= 296 (116 2/3") D= 120 (47 1/3") H= 74 (29")

L= 296 (116 2/3") D= 290 (114 1/3") H= 74 (29")

2

HAVERGATE CHEST OF DRAWERS

DESIGN BY: LUXURY LIVING GROUP

VENEERED: BCM (21EE) - BCM (21EE/SCZ) WOODEN FRAME + MARBLE TOP: BCM (21EM) - BCM (21EM/SCZ)
WOODEN FRAME + LEATHER TOP: BCM (21EP) - BCM (21EP/SCZ) LEATHER FRAME + LEATHER TOP: BMB (21PP) LEATHER FRAME + MARBLE TOP:

L= 148 (58 1/3") D= 57 (22 1/3") H= 78 (30 2/3")

HAVERGATE BEDSIDE TABLE



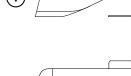




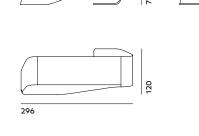
DESIGN BY: LUXURY LIVING GROUP

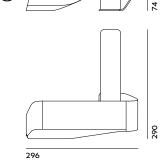
VENEERED: BCM (9EE) - BCM (9EE/SCZ) WOODEN FRAME + MARBLE TOP: BCM (9EM) - BCM (9EM/SCZ) WOODEN FRAME + LEATHER TOP: BCM (9EP) - BCM (9EP/SCZ) LEATHER FRAME + LEATHER TOP: BCM (9PP) LEATHER FRAME + MARBLE TOP: BCM (9PM)

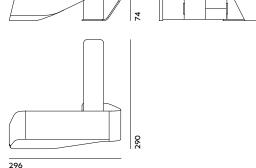
L= 76 (30") D= 57 (22 1/3") H= 53 (21")



STYAL DESK

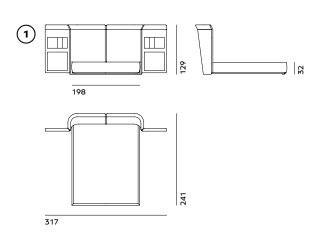


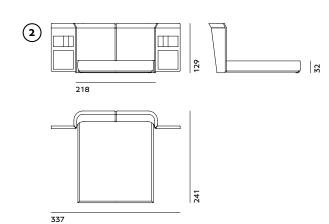




NEWENT BED

208





1 BED: FET (LE1) + FET (SPO) VENEERED: FET (LE1E) + FET (SPOE) FOR MATTRESS 165x200 (65x78 2/3")

L= 198-317 (78-124 2/3") D= 241 (95") H= 129 (50 2/3") HB= 32 (12 2/4")

2 BED: FET (LE2) + FET (SPO) VENEERED: FET (LE2E) + FET (SPOE) FOR MATTRESS 185x200 (73x78 2/3")

L= 218-337 (85 2/3-132 2/3") D= 241 (95") H= 129 (50 2/3") HB= 32 (12 2/4")

BED: FET (LE7) + FET (SPO)
VENEERED: FET (LE7E)
+ FET (SPOE) FOR MATTRESS 200x200 (78 2/3x78 2/3")

> L= 233-352 (91 2/3-138 1/2") D= 241 (95") H= 129 (50 2/3") HB= 32 (12 2/4")

(4) BED: FET (QUSA) + FET (SPO) VENEERED: FET (QUSAE) + FET (SPOE) FOR MATTRESS QUEEN USA: 152x205 (60x80 2/3")

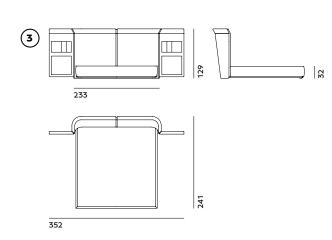
L= 185-304 (73-119 2/3") D= 246 (97") H= 129 (50 2/3") HB= 32 (12 2/4")

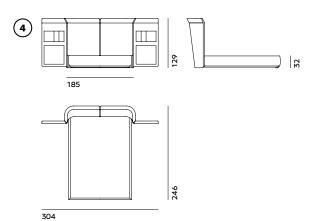
(5) BED: FET (KUSA) + FET (SPO) VENEERED: FET (KUSAE) + FET (SPOE) FOR MATTRESS KING USA: 195x205 (76 2/3x80 2/3")

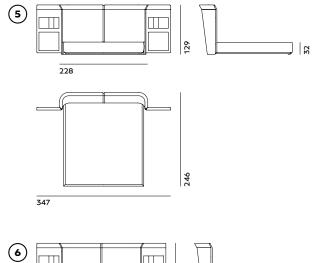
L= 228-347 (89 2/3-136 2/3") D= 246 (97") H= 129 (50 2/3") HB= 32 (12 2/4")

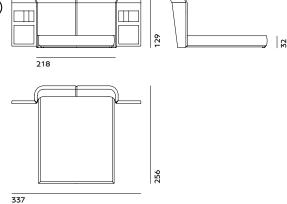
6 BED: FET (CUSA) + FET (SPO) VENEERED: FET (CUSAE) + FET (SPOE) FOR MATTRESS CALIFORNIA USA: 183x215 (72x84 2/3")

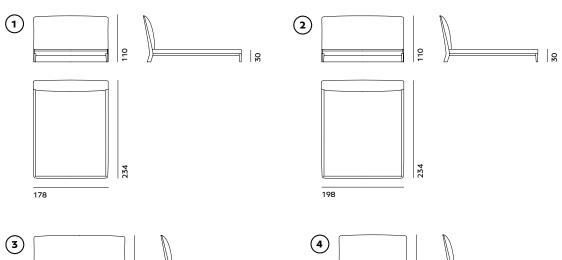
L= 218-337 (85 2/3-132 2/3") D= 256 (100 2/3") H= 129 (50 2/3") HB= 32 (12 2/4")

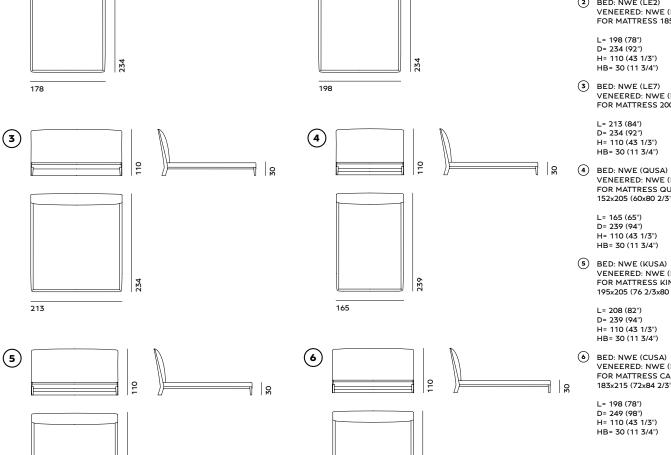


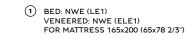












L= 178 (70") D= 234 (92") H= 110 (43 1/3") HB= 30 (11 3/4")

(2) BED: NWE (LE2) VENEERED: NWE (ELE2) FOR MATTRESS 185x200 (73x78 2/3")

L= 198 (78") D= 234 (92") H= 110 (43 1/3") HB= 30 (11 3/4")

3 BED: NWE (LE7) VENEERED: NWE (ELE7)
FOR MATTRESS 200x200 (78 2/3x78 2/3")

L= 213 (84") D= 234 (92") H= 110 (43 1/3") HB= 30 (11 3/4")

VENEERED: NWE (EQUSA)
FOR MATTRESS QUEEN USA
152x205 (60x80 2/3")

L= 165 (65") D= 239 (94") H= 110 (43 1/3") HB= 30 (11 3/4")

(S) BED: NWE (KUSA)
VENEERED: NWE (EKUSA)
FOR MATTRESS KING USA
195x205 (76 2/3x80 2/3")

L= 208 (82") D= 239 (94") H= 110 (43 1/3") HB= 30 (11 3/4")

 BED: NWE (CUSA)
 VENEERED: NWE (ECUSA)
 FOR MATTRESS CALIFORNIA USA 183x215 (72x84 2/3")

L= 198 (78") D= 249 (98") H= 110 (43 1/3") HB= 30 (11 3/4")


BACKSTAGE





































BENTLEY

HOME

PRODUCED BY CLUB HOUSE ITALIA SPA DISTRIBUTED BY LUXURY LIVING GROUP

PALAZZO ORSI MANGELLI, CORSO DIAZ 43/45, 47122 FORLÌ – ITALY

INFO@LUXURYLIVINGGROUP.COM LUXURYLIVINGGROUP.COM